

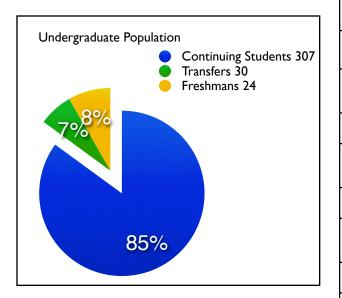
## Office of International Students and Scholars

INTERNATIONAL CENTER | Serra Hall 315 5998 Alcala Park, San Diego, CA 92110-2492 Phone: (619) 260-4598

### Executive Summary: Spring 2014 Statistical Report

The University of San Diego is committed to actively promoting awareness, appreciation, and respect for the complexity of cultural, political, environmental, and social issues worldwide while creating a campus environment that builds theoretical and practical skills needed to interact effectively in today's global society. The Fall 2013 Statistical Report includes enrollment of international students and exchange visitors at the University of San Diego. Note that only those who require visas to enter the United States and have met the check-in requirement are included.

BREAKDOWN ACCORDING TO CATEGORY	COUNT
Undergraduates	361
Graduate Students	138
Exchange Students*	58
Professors	1
Visiting Scholars/Researches	11
Students on OPT**	55
English Language Academy Students	84
Dependents***	23
GRAND TOTAL	731



BREAKDOWN ACCORDING TO VISA	COUNT
F-1 Students	617
F-3 Commuter Students	2
J-1 Students / Scholars	74
Students on Other Visa Types	15
J-2 Dependents	23
GRAND TOTAL	731

#### Number of Countries Represented = 69

#### Top 5 Countries (Undergraduate)

- Ì. Saudi Arabia
- 2. China
- 3. Mexico
- 4. Kuwait
- 5. Canada

### Top 5 Countries (Graduate)

- Ì. China
- 2. Mexico
- 3. India
- 4. Canada
- 5. Saudi Arabia

BREAKDOWN ACCORDING TO CATEGORY	SP 2013	SP 2014	% CHANGE
Undergraduates	355	361	2%
Graduate Students	122	138	13%
Exchange Students	67	58	-13%
Professors	1	1	0%
Visiting Scholars/ Researchers	10	11	10%
Students on OPT	60	55	-8%
English Language Academy Students	88	84	-5%
Dependents	8	23	188%
GRAND TOTAL	711	731	3%

\*Students that attend USD for a semester or a year on an exchange program

\*\*OPT - stands for Optional Practical Training, a benefit extended to students on F-1 visas in which they are authorized to work for up to a year in the U.S. while still



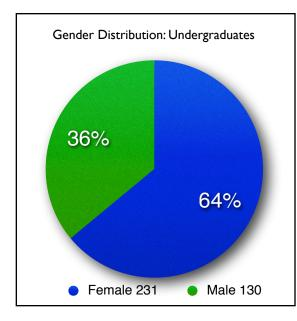
# Office of International Students and Scholars

#### **Top Undergraduate Majors:**

- I. BBA in Finance
- 2. BBA in Business Administration
- 3. BS/BA in Industrial and Systems Engineering
- 4. BBA in Marketing
- 5. BBA in International Business

#### **Top Graduate Programs:**

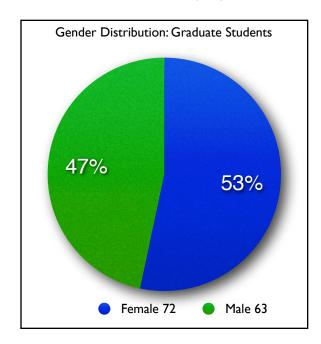
- I. Masters in Business Administration
- 2. LLM in Comparative Law
- 3. Masters in International Business Administration
- 4. MEd in TESOL, Literacy, and Culture
- 5. Juris Doctor



# Schools/Departments that actively sponsor visiting scholars and professors

- I. School of Business
- 2. School of Law
- 3. Institute for Peace & Justice
- 4. SOLES
- 5. Transborder Institute
- 6. Department of Marine Science
- 7. Department of Communications
- 8. Department of Languages and Literature
- 9. Department of Political Science

INTERNATIONAL CENTER I Serra Hall 315 5998 Alcala Park, San Diego, CA 92110-2492 Phone: (619) 260-4598



#### **Exchange Program Statistics**

Most Popular Feeder Countries for Exchange Students

- I. Mexico
- 2. Spain
- 3. France

#### **Gender Distribution (Exchanges)**

- I. Female 42%
- 2. Male 58%

