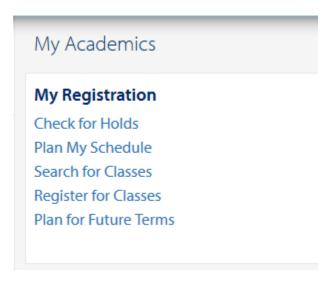
Welcome to the new USD Registration utilities. While the old 'Add or Drop Classes' utilities still work, we are providing a new set of registration options:

- Prepare for Registration view your registration status, curricula and any holds you may have.
- Plan Ahead Build tentative schedules for future terms
- View Registration Information View your past schedules and any ungraded classes

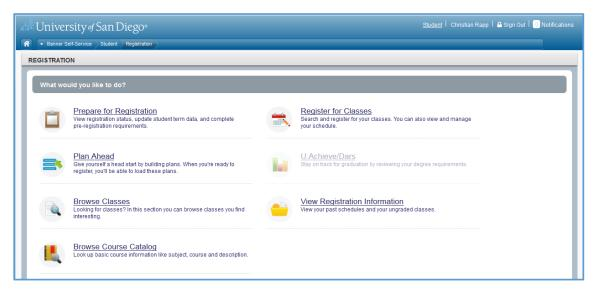
Major redesigns have also been installed for:

- Lookup Classes (now Browse for Classes) Expanded search options and more detailed results
- New Registration Application Visual Schedule, Conditional Add/Drop, all errors are displayed at one time, E-mail your Schedule to yourself and/or others

Links to the new functions will be available in the 'Quick Links' section 'My Academics' page of the MySandiego.edu portal:



Will take you to the new Registration Landing page:



The new pages have a consistent 'look and feel'.

A breadcrumb bar for navigation

Notification center for messages



The 'Prepare for Registration' Page:



The 'Plan Ahead' page:



The Browse Classes (Simple and Advanced search options)

- Allows searches for multiple values in 'Subject', College, Department, Campus
- Keyword searches course subject, title and description
- The '%' can be used as a 'wildcard' for course number searches
- Includes an option to search only for open sections

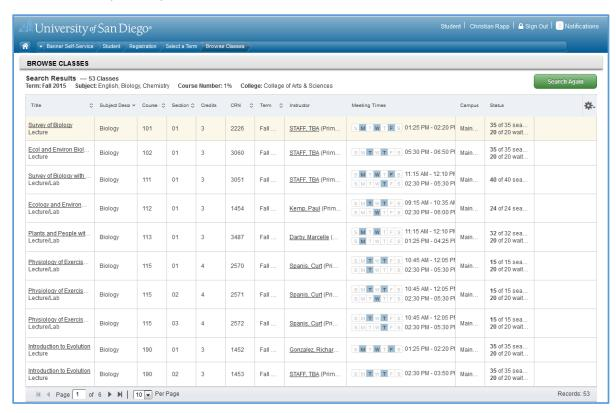
Simple Search options:



Advanced Search Options adds:

I4	
Instructor	
Subject and Course Number	
Keyword (With All Words)	
Keyword (With Any Words)	
Keyword (Exact Phrase)	
Keyword (Without The Word)	
Attribute	
Level	
Buildings	
Instructional Methods	
Schedule Type	
Duration	
Part Of Term	
T alt Of Tellin	
Title	
Sessions	
	to
Course Number Range Credit Hour Range	to hours
Credit Hour Kange	in and
Meeting Days	
Sunday	
Monday	
Tuesday	
Wednesday	
Thursday	
Friday	
Saturday	
Start Time	
End Time	
Open Sections Only	

The results now provide you with sort on most columns,

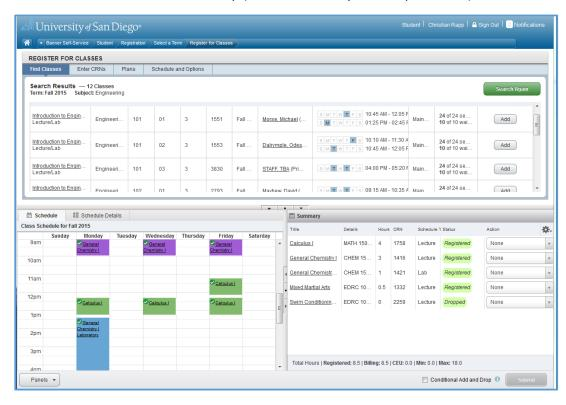


And the ability to 'drill down' for more information using the 'Title' link:

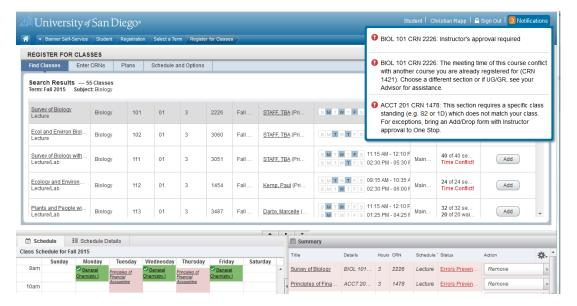


Register for Classes, give you the ability to add classes to your schedule using:

- 'Find Classes' Course Search
- 'Enter CRNs' just like the old Add/Drop Classes
- Load a set of sections from a saved Plan
- See your schedule for the term and e-mail it to you in .ics format
- See your Visual Schedule
- Select sections to add or drop (and conditionally add/drop sections)



With the new notification system, ALL errors for registration are displayed together, not one-at-a-time:



'View Registration Information' lets you see the schedule and e-mail/print it for any ungraded terms

